# GEN IV ACE Controller

4:11

.

•

A210

## MASTER OF THE Fastening Universe

...

AcaDyne .





AcraDyne offers a full line of high torque, traceable, and critical bolting systems for the Energy Services sector: Wind Power, Solar, Nuclear, Mining, and more. AcraDyne's portfolio ranges from 1 – 17,000 Nm. Its cutting-edge high-torque bolting systems are specifically designed for critical high torque bolting applications that demand superior performance and durability. AcraDyne tools can handle the toughest and most important bolting jobs. The faster speed, coupled with its extreme accuracy, makes AcraDyne's bolting system an outstanding cost-effective investment. It is with great pride that the products that we manufacture are **DESIGNED AND ASSEMBLED IN THE USA**.



<u> AcraDyne</u>

9.01

AcraDyne's Gen IV ACE Controller platform is a single platform that commands all transducerized tools in the AIMCO portfolio

#### AIR | CORDLESS | ELECTRIC

The same, simple programming for all tool types, including:

<u>AcraDyne</u>

- DC Tools
- Cordless Battery Tools

<u>Uryu</u>

- Air Powered Tools
- Electric Tools
- Pulse Tools

No additional controller training needed for different platforms (tool type specific knowledge is required).

One common communication for global data collection, line controls, and Field Bus platforms.

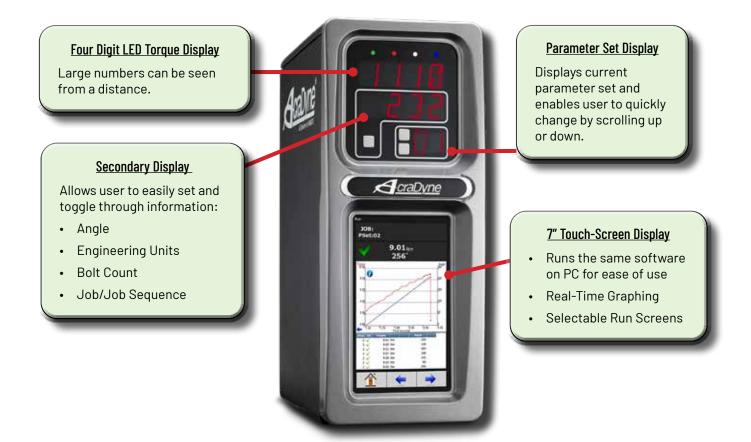


#### The Gen IV ACE Controller Platform provides ultimate FLEXIBILITY and FREEDOM to command tools for every application

One common communication for your global data collection, line controls, and Field Bus platforms.



The AcraDyne Gen IV ACE controller platform is the culmination of more than 50 years of serving our industrial fastening customers with 20 years of manufacturing DC tools that are DESIGNED AND ASSEMBLED IN THE USA. It is filled with countless advanced capabilities and features. The Gen IV ACE Controller is the core of the modular AcraDyne DC system. One controller will command any tool in the AcraDyne line from 1 Nm to 17,000 Nm, all with one cable.



#### **FEATURES AND BENEFITS**

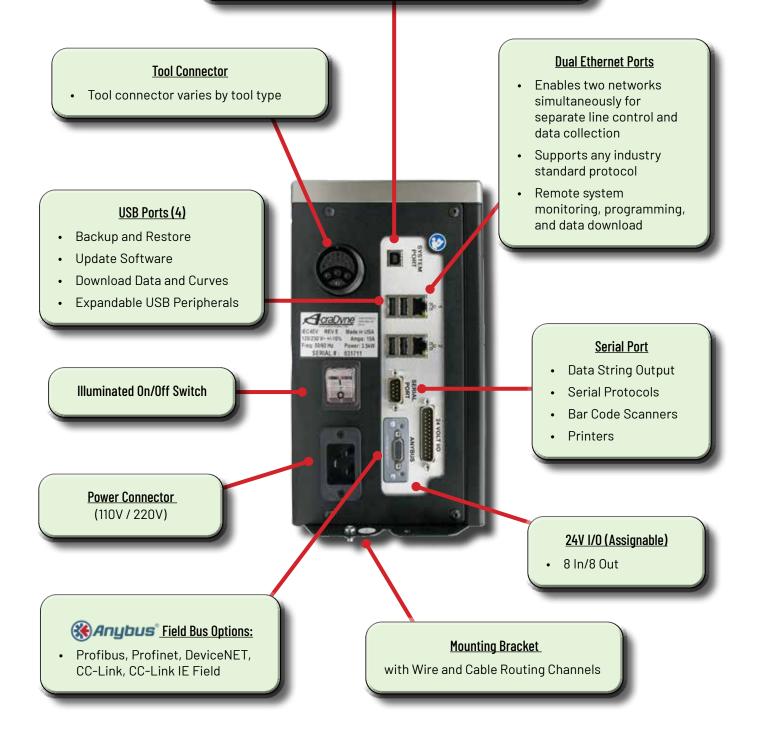
- Web browser based programming. Receive data on your PC, tablet, smartphone, or any other webcapable device. You can use more than one device at a time: Be in program mode on one device while reviewing real-time curves on another, while watching tool diagnostics on a third
- Multiple fastening strategies Program up to 256 parameters with as many as 20 steps
- Jobs capability 99. Event log 5,000
- Backup & restore through USB or Ethernet
- Assignable I/O (8 X 8)
- Rundown storage 1,000,000
- Real-time curve viewing. Curve storage 20,000

#### NETWORKING CAPABILITIES

- Ethernet Protocols supported: Open Protocol, ToolsNet, Ethernet/IP, Modbus TCP, PFCS, XML, FTP Client
- Profibus, Profinet, DeviceNet, CC-Link, CC-Link IE Field
- Data collection
- Serial protocols and string output
- Bar code scanning & printing
- Multi-spindle synchronization

#### System Port

- Uses standard USB Type-B cable
- Easily connect to any computer to run software, program your controller, and download data and curves







GEN IV ACE IEC Controller for all AcraDyne DC Tools



Model*	System Port & Removable Memory	Lights (L) LED Display (D) Graph (G)	24V I/O Assignable 8 X 8″	Serial Port with Protocols	Backup & Restore (USB)	Ethernet** Two Ports
Bottom Exit Cable						
iEC4EGV(P)(N)(D)(C)(M)	Х	L/D/G	Х	Х	Х	Х
Top Exit Cable						
iEC4EGV(-T)(P-T)(N-T)(D-T)(C-T)(M-T)	Х	L/D/G	Х	Х	Х	Х

\* Field bus options: P = Profibus N = Profinet D = DeviceNet C = CC Link M = CC-Link IE Field Other Field bus options available upon request. \*\* Ethernet channel supports Open Protocol, ToolsNet, EtherNet/IP, Modbus TCP, PFCS, XML, and FTP Client.





#### GEN IV ACE iAC Controller for Transducerized Uryu Air Tools



Model*	System Port & Removable Memory	Lights (L) LED Display (D) Graph (G)	24V I/O Assignable 8 X 8″	Serial Port With Protocols	Backup & Restore (USB)	Solenoid Shut Off On Board	Programmable Regulator On Board	Ethernet** Two Ports
Bottom Exit Cable								
iAC4EGV(P)(N)(D)(C)(M)	Х	L/D/G	Х	Х	Х			Х
iAC4ESRGV(P)(N)(D)(C)	Х	L/D/G	Х	Х	Х	Х	Х	Х
Top Exit Cable							•	
iAC4EV(P-T)	Х	L/D	Х	Х	Х			Х
iAC4EGV(-T)(P-T)(N-T)(D-T)(C-T)	Х	L/D/G	Х	Х	Х			Х
iAC4ESRGV(-T)(P-T)(N-T)(D-T)(C-T)	Х	L/D/G	Х	Х	Х	Х	Х	Х

\* Field bus options: P = Profibus N = Profinet D = DeviceNet C = CC Link M = CC-Link IE Field Other Field bus options available upon request. \*\* Ethernet channel supports Open Protocol, ToolsNet, EtherNet/IP, Modbus TCP, PFCS, XML, and FTP Client.

CraDyne iPC



#### GEN IV ACE iPC Controller for Uryu UDP Transducerized DC Pulse Tools



Model*	System Port & Removable Memory	Lights (L) LED Display (D) Graph (G)	24V I/O Assignable 8 X 8″	Serial Port with Protocols	Backup & Restore (USB)	Ethernet** Two Ports
Bottom Exit Cable						
110V Operation iPC4EGV(P1)(N1)(D1)(C1)(M1)	Х	L/D/G	Х	Х	Х	Х
220V Operation iPC4EGV(P2)(N2)(D2)(C2)	Х	L/D/G	Х	Х	Х	Х
Top Exit Cable						
<u>110V Operation</u> iPC4EGV(1-T)(P1-T)(N1-T)(D1-T)(C1-T)(M1-T)	Х	L/D/G	Х	Х	Х	Х
220V Operation iPC4EGV(2-T)(P2-T)(N2-T)(D2-T)(C2-T)	Х	L/D/G	Х	Х	Х	Х

\* Field bus options: P = Profibus N = Profinet D = DeviceNet C = CC Link M = CC-Link IE Field Other Field bus options available upon request.
 \*\* Ethernet channel supports Open Protocol, ToolsNet, EtherNet/IP, Modbus TCP, PFCS, XML, and FTP Client.

### <u> CraDyne</u> <sub>iвс</sub>



#### GEN IV ACE iBC Controller for all AcraDyne Transducerized Battery Tools



Model*	System Port & Removable Memory	Lights (L) LED Display (D) Graph (G)	24V I/O Assignable 8 X 8″	Serial Port with Protocols	Backup & Restore (USB)	Ethernet** Two Ports
Connects through Ext	ernal WiFi Access P	oint (User Supplied)				
iBC4E(N)	Х	L/D		Х	Х	Х
iBC4EGV(P)(N)(D)(C)	Х	L/D	Х	Х	Х	Х

\* Field bus options: P = Profibus N = Profinet D = DeviceNet C = CC Link M = CC-Link IE Field Other Field bus options available upon request.

\*\* Ethernet channel supports Open Protocol, ToolsNet, EtherNet/IP, Modbus TCP, PFCS, XML, and FTP Client.

### 



#### GEN IV ACE iBC-Z Controller for Uryu UBX-AF Transducerized Battery Oil Pulse Tools



Model*	System Port & Removable Memory	Lights (L) LED Display (D) Graph (G)	24v I/O Assignable 8 X 8″	Serial Port With Protocols	Backup & Restore (USB)	Ethernet** Two Ports
Connectivity through embedded Zigbee access point						
iBC4EGV(P-Z)(N-Z)(D-Z)(C-Z)(M-Z)	Х	L/D/G	Х	Х	Х	Х

\* Field bus options: P = Profibus N = Profinet D = DeviceNet C = CC Link M = CC-Link IE Field Other Field bus options available upon request. \*\* Ethernet channel supports Open Protocol, ToolsNet, EtherNet/IP, Modbus TCP, PFCS, XML, and FTP Client.

#### **NETWORK CONNECTIVITY**



#### POKA-YOKE ERROR PROOFING


AcraDyne's Gen IV ACE Platform supports any thirdparty accessory to poka-yoke your process.

#### FEATURES AND BENEFITS

- 24V I/O inputs support the outputs of the receiver units
- Connect click wrenches, crimpers, or any poka-yoked device to your network data collection and line controls with all of the Ethernet protocols and Field Buses offered in the ACE Platform



Improved design of AcraDyne's powerful Gen IV Field Controller means increased durability, lighter weight, and quick and easy setup



Rugged, Lightweight Case

#### FEATURES AND BENEFITS

- Optimized for extreme duty applications >5,000 Nm
- The Gen IV Controller utilizes three tightening strategies:
  - Torque Control: Drive the tool to a pre-set Target Torque
  - Angle Control: Drive the tool to or measure a pre-set Degree of Angle
  - Yield Control: Drive the tool to the Fastener Yield Point to achieve maximum clamp load
- Multiple fastening strategies Program up to 256 parameters with as many as 20 steps
- Jobs capability 99
- Real-time curve viewing. Curve storage 20,000
- Rundown storage 1,000,000
- Event log 5,000
- Backup & restore through USB
- Weatherproof, rugged case protects from the toughest environments
- Compact design weighs less than 20 lbs
- Ground clamp is quick and easy to set up and eliminates additional parts that are substantially heavy
- Optional tool fan kit helps prevents tool overheating
- Capable of interface with the AcraDyne series Dual-Lever tools that offer two-hand, no tie down functionality
- 110V 220V compatible
- Single Ethernet port increases speed of connectivity, signal stability, and signal consistency
- Commands any tool in the AcraDyne line from 1 Nm to 17,000 Nm, all with one cable

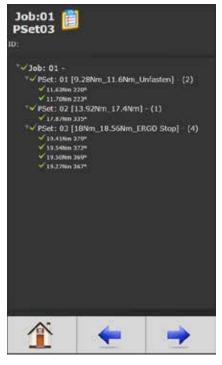
PERQ	Advantages
RODUCTIVITY	<ul> <li>Replace multiple conventional tools with one flexible controlled system</li> <li>Quick and easy setup</li> <li>Fan kit reduces downtime due to tool overheating</li> </ul>
ERGONOMICS	<ul> <li>Compact, rugged case with easy carry handle makes field use easy and convenient</li> <li>Lightweight for operator comfort</li> </ul>
RELIABILITY	<ul><li>Weatherproof rugged case</li><li>Industrial touch screen</li></ul>
QUALITY	<ul> <li>Controlled tightening and consistent torque control improves quality</li> <li>Process controls reduce human error, and ensure no missed fasteners, stripped threads, rehits, or damaged threads</li> <li>No premature shut-off</li> </ul>

		Dimensions	Wei	ght
Model	Description	WxDxH	LB	KG
iec4wf	Field use controller for use with 110V or 220V service	16.1" x 12.8" x 6.9" 408 mm x 326 mm x 175 mm	18.5	8.4

#### SOFTWARE

AcraDyne's software package is on-board every AcraDyne controller and is provided FREE of charge. This comprehensive, user-friendly program allows programming, analysis, and diagnostics.

The software is based on a standard web browser, allowing you to connect the AcraDyne controller with any computer, tablet, or smart device. Connect through Ethernet, USB, or wirelessly via a network connected to both devices.




Adding and editing Parameter Sets (256) and Jobs (99) is easy and intuitive in the parameter set up function.



View curve results in real time or view stored results. As many as 20,000 curve results can be stored in memory.



Tool programming and diagnostics for repair, calibration and advanced troubleshooting.



Choose from several run screens that display easy to view, large screen indicators.

#### Gen IV Controller with On-Board Smart Arm Capability and Process Visualization

AcraDyne Gen IV Controller's smart arm capability provides an advanced error-proofing solution to ensure the quality of your fastening operation. The process requires no external PC or software — the capability is on-board every Gen IV controller.

#### FEATURES AND BENEFITS

- Easy-to-follow visual guidance on the Gen IV controller graphical screen
- Easy setup programming takes only minutes
- Once fastener locations are programmed into the Gen IV controller, the system can perform specific actions on specific fasteners
- No external PC or third-party software needed. Control the process using AcraDyne's Gen IV Controller and its integrated software, which is provided free of charge
- Low-cost solution vs. competitive offerings that require thirdparty PC-based control
- Modular can be added at any time to an existing AcraDyne system using the Gen IV controller
- No guesswork! Powerful Gen IV data collection enables diagnostics and analysis
- · Works with both continuous and discontinuous drive tools

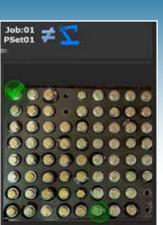


#### The Gen IV controller provides easy-to-follow visual guidance directly on the graphical screen.

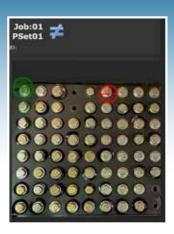




Tool in position over Bolt 1



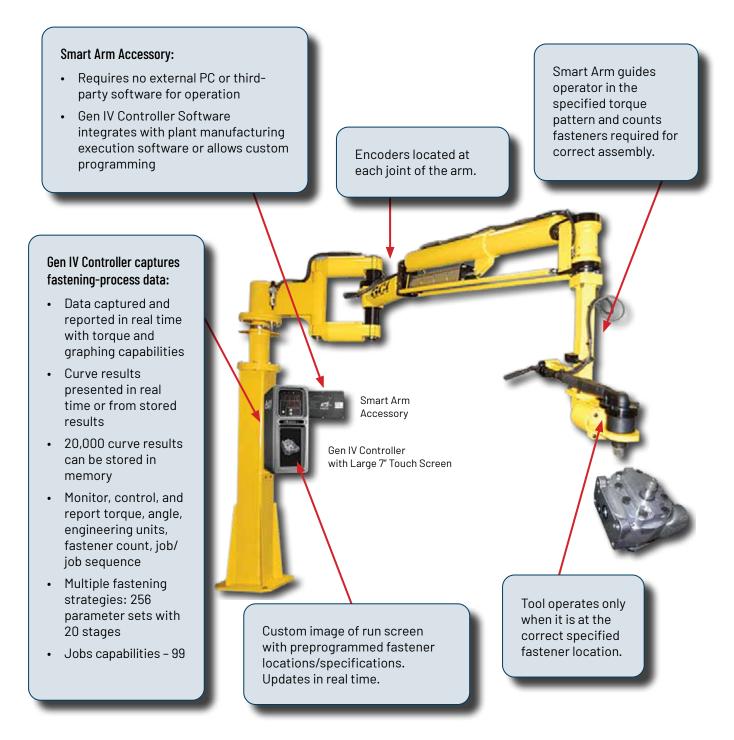
Bolt 1 OK Direction to Bolt 2



Tool in wrong location



## Gen IV Smart Arm System with Process Visualization



#### FRL ASSEMBLY KIT

For use with the iAC controller, AcraDyne's FRL assembly kit includes a regulator and solenoid. The kit attaches to the controller or can operate as a stand-alone unit.



Top view



**CONTROLLER BRACKETS** 



#### **CABLE ASSEMBLIES**

The AcraDyne DC electric nutrunner tool system uses a single cable to carry all necessary conductors for superior ergonomics and durability.

- Flexible polyurethane cover for maximum durability, abrasion and transmission fluid resistant
- Quick disconnects at both ends facilitate tool changeover and troubleshooting
- The CAN data/signal is via RJ45 for products such as the KDM socket tray or computer

24330 Standard Tool Cable	Mod
	Tool
	2433
	2535
	2432
27115	27110
Lightweight Tool Cable	27115
	2712
	<b>F</b> 1

Model	Description	Μ	Ft	
Tool Cabl				
24330	G3/G4 Tool Cable 3M	3	9.8	
25350	G3/G4 Tool Cable 5M	5	16.4	
24320	G3/G4 Tool Cable 10M	10	32.8	
27110	G3/G4 Tool Cable 3M Lightweight*	3	9.8	
27115	G3/G4 Tool Cable 5M Lightweight*	5	16.4	
27122	G3/G4 Tool Cable 10M Lightweight*	10	32.8	
Extensions				
24320	Extension cable 10M	10	32.8	
25518	Extension cable 20M	20	65.6	

\*Lightweight cables are for use only with 1000 & 2000 Series tools.

#### **CABLE ADAPTERS AND CONNECTORS**

	Model	Description
Adapters and Connectors		
	26364	G3/G4 Right Angle Cable Adapter
	25491	63/64 Breakaway Cable Connector – Ensures disconnect of cable should stress in excess of 40 lbs. occur (see below)
$\sim$	30355	Y Cable Harness connects G4 iAC controller and controller's I/O to tool's EC/MCCBL cable. Compatible with UA-40S(D)MC, UA-50S(D)MC, UA-60S(D)MC, UA-70SMC, and UA-150MC tools.

#### **DATA INTERFACE OPTION**

	Model	Description
Data Interface Options		
	27348	I/O Wiring Connector – Simple module to facilitate connections to I/O on iEC Controllers
	28292	System Port Cable, USB 2.0 Cable, A Male to B Male, 3M

#### GEN IV CONTROLLER APPLICATIONS







CORPORATE HEADQUARTERS 10000 SE Pine Street Portland, Oregon 97216 Phone: (503) 254-6600 Toll Free: 1-800-852-1368

LIT-AD365, Rev. 12-01-22 Printed in the USA ©2022 AIMCO