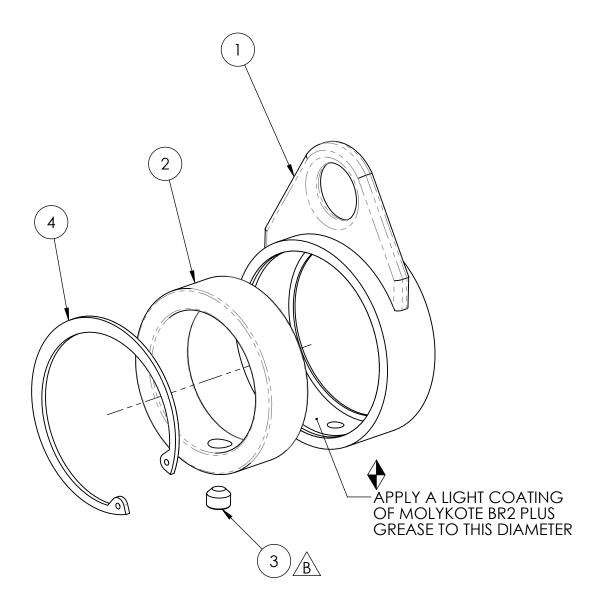
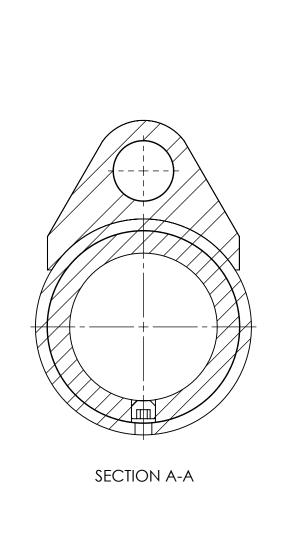
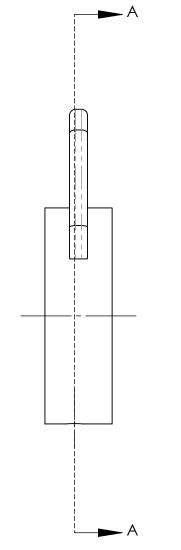
3 **COMMENTS** ITEM NO. PART NUMBER QTY **DESCRIPTION** SWIVEL BAIL OUTER RING WELDMENT 26330 2 26323 SWIVEL BAIL INNER RING 27247 3 SCREW, SET, 1/2-13 x .375, STEEL

B

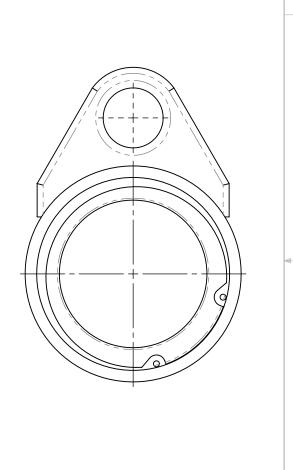






26324

4



BAIL CIRCLIP

D

ASSEMBLY INSTRUCTIONS



D

DOCUMENT CONTROL

PRINTED COPIES OF THIS DOCUMENT ARE CONSIDERED TO BE UNCONTROLLED DOCUMENTS. HOLDERS ARE RESPONSIBLE FOR VERIFYING THE CURRENT REVISION LEVEL WITH PURCHASING OR ENGINEERING PRIOR TO USE OR FABRICATION. THE CONTROLLED VERSION OF THIS DOCUMENT IS ELECTRONICALLY MAINTAINED.

PROPRIETARY AND CONFIDENTIAL

THIS DRAWING CONTAINS INFORMATION STRICTLY
CONFIDENTIAL TO ACRADYNE/AIMCO. IN THE ABSENCE
OF EXPRESSED WRITTEN PERMISSION, ACRADYNE/AIMCO
HAS LOANED THIS COPY WITH THE MUTUAL UNDERSTANDING
THAT (A) IT WILL NOT BE USED FOR ANY PURPOSE OTHER
THAN FOR THAT IN WHICH IT WAS PROVIDED, (B) THE DATA
CONTAINED HEREIN WILL NOT BE DISCLOSED TO OTHERS,
(C) IT WILL NOT BE REPRODUCED, AND (D) IT WILL BE RETURNED TO ACRADYNE/AIMCO IMMEDIATELY UPON DEMAND.

REVISION BLOCK					7
REVISION LEVEL	REVISION RELEASE DATE	DESCRIPTION OF CHANGES MADE TO PART	ECN#	AUTHOR/ APPROVAL	
-					

UNLESS OTHERWISE SPECIFIED, DIMENSIONS ARE IN INCHES

DIMENSIONS AND TOLERANCING PER ANSI Y14.5 SURFACE ROUGHNESS PER ANSI Y14.36

BLOCK TOLERANCING PER DECIMAL: $.X = \pm .030$ $.XX = \pm .010$ $.XXX = \pm .005$ $.XXX = \pm .0005$ $.XXX = \pm .0005$

REMOVE BURRS AND SHARP EDGES: R.015 MAX MACHINE SURFACE FINISH: 125 RMS OR BETTER

DRAWINGS AND TECHNICAL DOCUMENTS CONTROLLED BY:

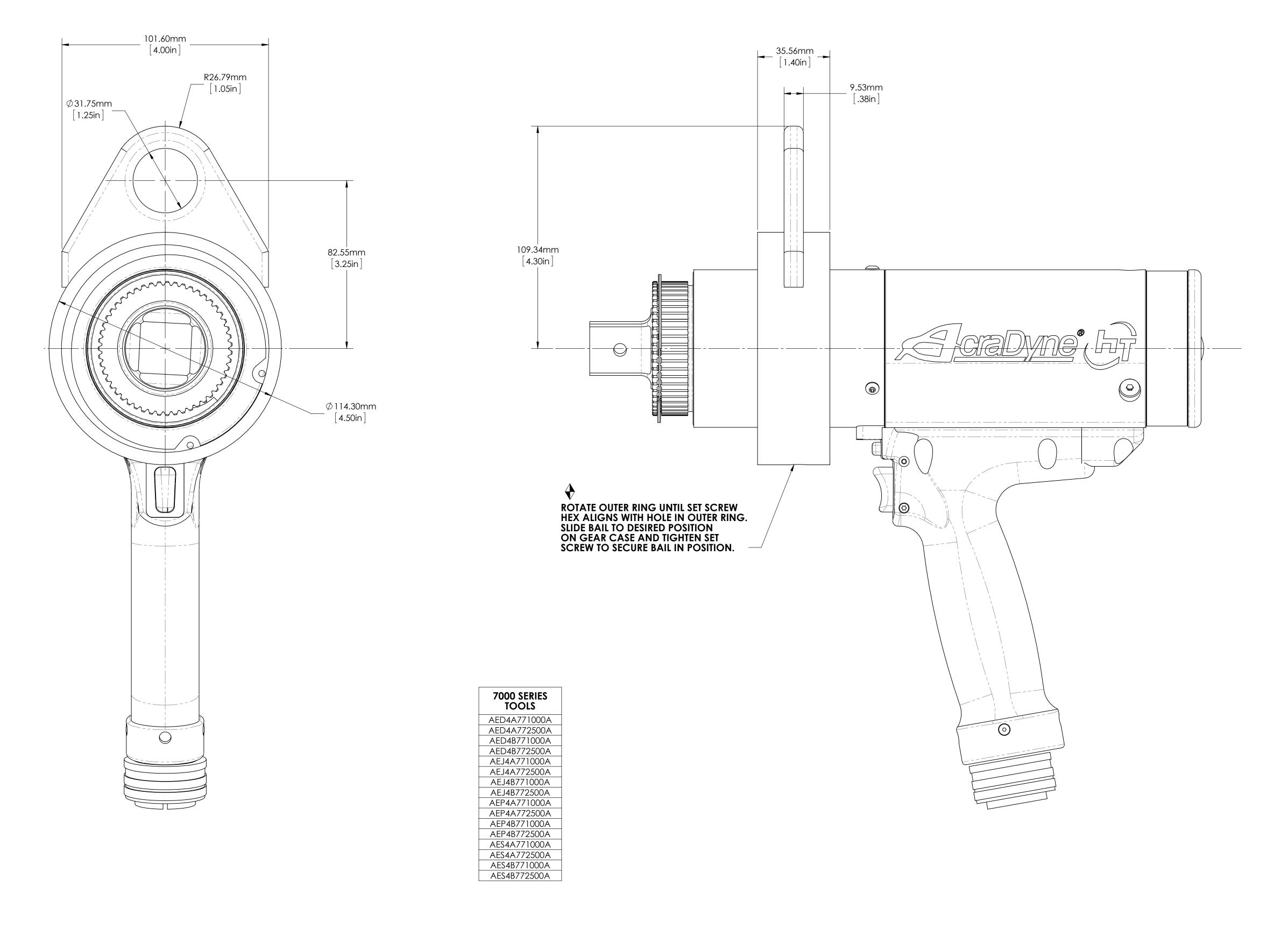
ACRADYNE MECHANICAL ENGINEERING

SCALE 1:1

SWIVEL BAIL ASM. 7000 SERIES

PART / DRAWING NUMBER REVISION 26327 B B DO NOT SCALE DRAWING SHEET 1 OF 2

3





DOCUMENT CONTROL PRINTED COPIES OF THIS DOCUMENT ARE CONSIDERED TO BE UNCONTROLLED DOCUMENTS. HOLDERS ARE RESPONSIBLE FOR VERIFYING THE CURRENT REVISION LEVEL WITH PURCHASING OR ENGINEERING PRIOR TO USE OR FABRICATION. THE CONTROLLED VERSION OF THIS DOCUMENT IS ELECTRONICALLY MAINTAINED.

PROPRIETARY AND CONFIDENTIAL THIS DRAWING CONTAINS INFORMATION STRICTLY
CONFIDENTIAL TO ACRADYNE/AIMCO. IN THE ABSENCE
OF EXPRESSED WRITTEN PERMISSION, ACRADYNE/AIMCO
HAS LOANED THIS COPY WITH THE MUTUAL UNDERSTANDING
THAT (A) IT WILL NOT BE USED FOR ANY PURPOSE OTHER
THAN FOR THAT IN WHICH IT WAS PROVIDED, (B) THE DATA
CONTAINED HEREIN WILL NOT BE DISCLOSED TO OTHERS,
(C) IT WILL NOT BE REPRODUCED, AND (D) IT WILL BE RETURNED
TO ACRADYNE/AIMCO IMMEDIATELY UPON DEMAND.

REVISION REVISION RELEASE DATE DESCRIPTION OF CHANGES MADE TO PART ECN# DRAWINGS AND TECHNICAL DOCUMENTS CONTROLLED BY:
ACRADYNE MECHANICAL ENGINEERING

REVISION BLOCK

UNLESS OTHERWISE SPECIFIED, DIMENSIONS ARE IN INCHES
DIMENSIONS AND TOLERANCING PER ANSI Y14.5 SURFACE ROUGHNESS PER ANSI Y14.36

BLOCK TOLERANCING PER DECIMAL: $.X = \pm .030$ $.XX = \pm .010$ $.XXX = \pm .005$ $.XXXX = \pm .0005$ ANGLE = $\pm 0^{\circ} 30'$

REMOVE BURRS AND SHARP EDGES: R.015 MAX MACHINE SURFACE FINISH: 125 RMS OR BETTER

SWIVEL BAIL ASM. 7000 SERIES

PART / DRAWING NUMBER REVISION DO NOT SCALE DRAWING SHEET 2 OF 2