


COMMENTS	ITEM NO.	Number	QTY.	DESCRIPTION	
	1	25803	1	PISTOL MOTOR ASM.	1
	2	26599	1	LED PCB ASSY, PISTOL	
	3	27016	2	NUT, HEX, 4-40 UNDERSIZED, STEEL ZINC	
	4	24780	1	MOTOR COUPLER SUB-ASM.	
	5	25763	1	TRANSDUCER ADAPTOR	
	6	SEE CHART	1	TRANSDUCER SUB-ASM.	
	7	SEE CHART	1	GEAR CASE SUB-ASM.	
	8	24699	1	STRAIGHT OUTPUT ASM., 3/8" SQ. DR.	
	9	24687	1	O-RING, LIGHT RING, LEVER	
	10	24873	1	LIGHT RING	
	11	24686	1	RETAINING RING, LEVER LIGHT RING	
	12	25814	2	SCREW, PAN HEAD PHILLIPS, 4-40 x 3/16, STAR WASH, SS	
	13	25849	1	T.I.D. BOARD ASM., PISTOL	1
	14	24934	2	SCREW, FHC 4-40 X .312, STEEL, BLACK OXIDE	
	15	26667	1	PISTOL HANDLE, 1000 SERIES	
	16	25871	1	SWITCH SUB-ASSEMBLY	1
SEE WIRING PHOTO	17	25788	1	CABLE, TRIGGER, GEN 4 PISTOL	1
	18	SEE CHART	1	REACTION BAR, ALUMINUM, 1000 SERIES]
	19	26792	4	SCREW, BHSC 6-32X.50, STEEL, BLACK OXIDE	
	20	26791	4	WASHER, FLAT, NO 6 SCREW, STEEL, BLACK OXIDE]
	21	25424	1	GROUND WIRE ASM.	
	22	24870	1	CONNECTOR SLEEVE, PISTOL HANDLE	
	23	25271	A/R	SHIM002	
	24	25272	A/R	SHIM005	
	25	25273	A/R	SHIM010	
	26	26602	1	TOOL CONNECTOR ASSEMBLY	
	27	24935	2	SOC HD CAP SCREWS	
	28	24871	1	END CAP, PISTOL MOTOR	_
	29	SEE CHART	1	SPLINE COVER, PISTOL	

				<u> </u>	<u> </u>
	MODEL NO.	TRANSDUCER ASM.	GEAR CASE ASM.	SPLINE COVER	REACTION BAR
	AEP4A12003B	25759.001	24860	24759	N/A
	AEP4A12006B	25760.002	24860	24759	N/A
TOOL	AEP4A12011B	25761.003	24709	N/A	24696
MODELS	AEP4A12014B	25761.005	24792	N/A	24696
	AEP4A12018B	25761.008	24710	N/A	24696
	AEP4A12022B	25761.010	24781	N/A	24696




ASSEMBLY INSTRUCTIONS SUB-ASSEMBLY

> 1) GEARS & SPLINES: LUBRICATE WITH DOW CORNING MOLYKOTE BR2 PLUS GREASE.

2) BEARINGS: LUBRICATE WITH CHEVRON SR1 GREASE

3) O-RINGS: LUBRICATE WITH O-RING LUBE



PRE-WIRE PISTOL AND PROGRAM TID TO TEST MOTOR, CABLING AND TID BOARD BEFORE ASSEMBLING INTO HANDLE

PROPRIETARY AND CONFIDENTIAL THIS DRAWING CONTAINS INFORMATION STRICTLY
CONFIDENTIAL TO ACRADYNE/AIMCO. IN THE ABSENCE
OF EXPRESSED WRITTEN PERMISSION, ACRADYNE/AIMCO
HAS LOANED THIS COPY WITH THE MUTUAL UNDERSTANDING
THAT (A) IT WILL NOT BE USED FOR ANY PURPOSE OTHER
THAN FOR THAT IN WHICH IT WAS PROVIDED, (B) THE DATA
CONTAINED HEREIN WILL NOT BE DISCLOSED TO OTHERS,
(C) IT WILL NOT BE REPRODUCED, AND (D) IT WILL BE RETURNED
TO ACRADYNE/AIMCO IMMEDIATELY UPON DEMAND.

REVISION REVISION RELEASE DATE ECN# DESCRIPTION OF CHANGES MADE TO PART **REVISION BLOCK**

UNLESS OTHERWISE SPECIFIED, DIMENSIONS ARE IN INCHES
DIMENSIONS AND TOLERANCING PER ANSI Y14.5
SURFACE ROUGHNESS PER ANSI Y14.36

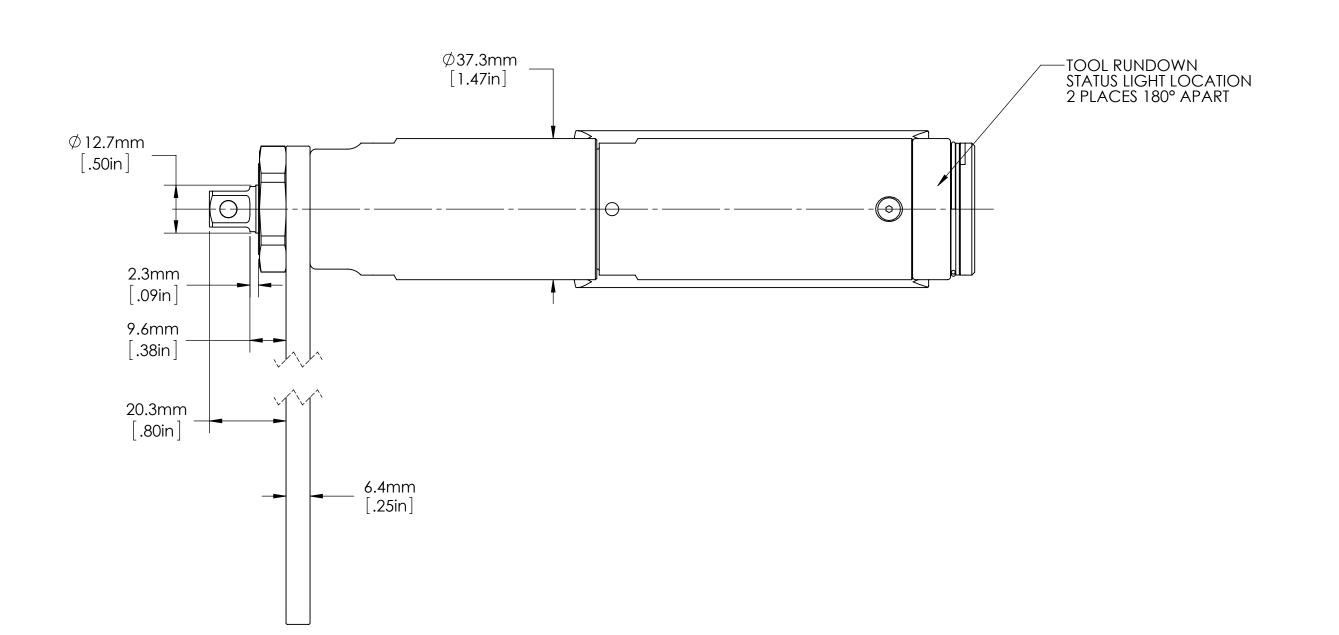
BLOCK TOLERANCING PER DECIMAL: $.X = \pm .030$ $.XX = \pm .010$ $.XXX = \pm .005$ $.XXXX = \pm .0005$ ANGLE = $\pm 0^{\circ} 30'$

REMOVE BURRS AND SHARP EDGES: R.015 MAX MACHINE SURFACE FINISH: 125 RMS OR BETTER

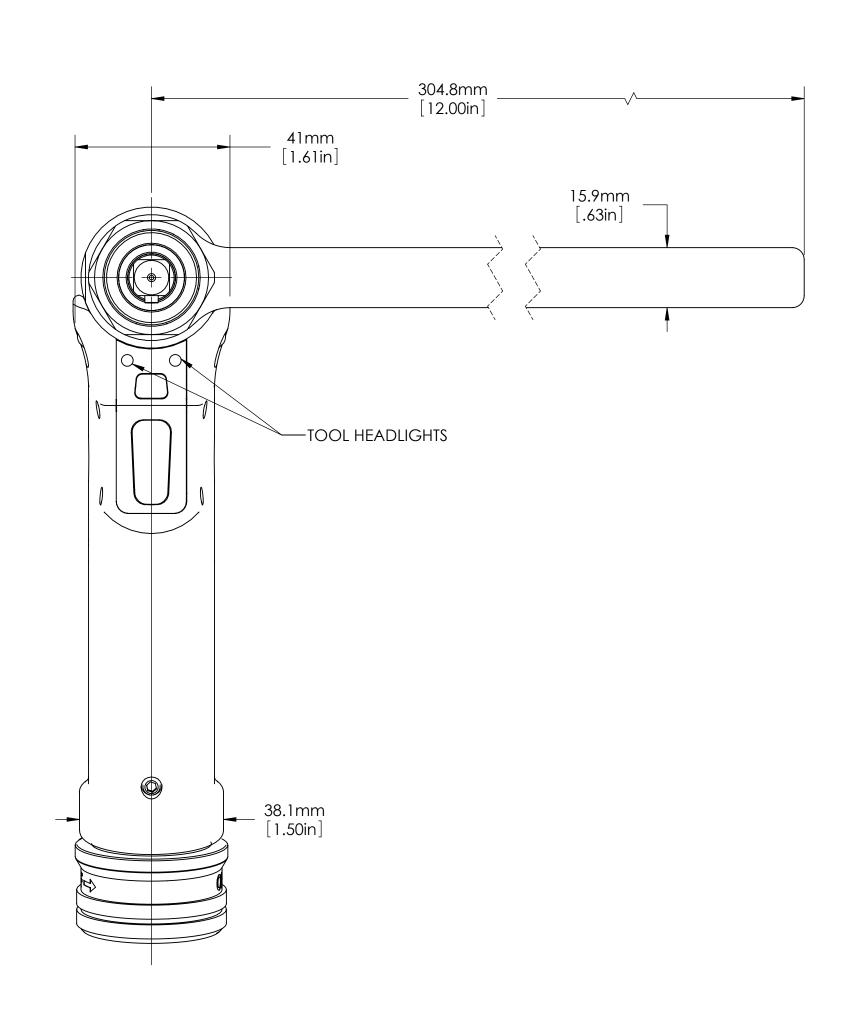
DRAWINGS AND TECHNICAL DOCUMENTS CONTROLLED BY:
ACRADYNE MECHANICAL ENGINEERING

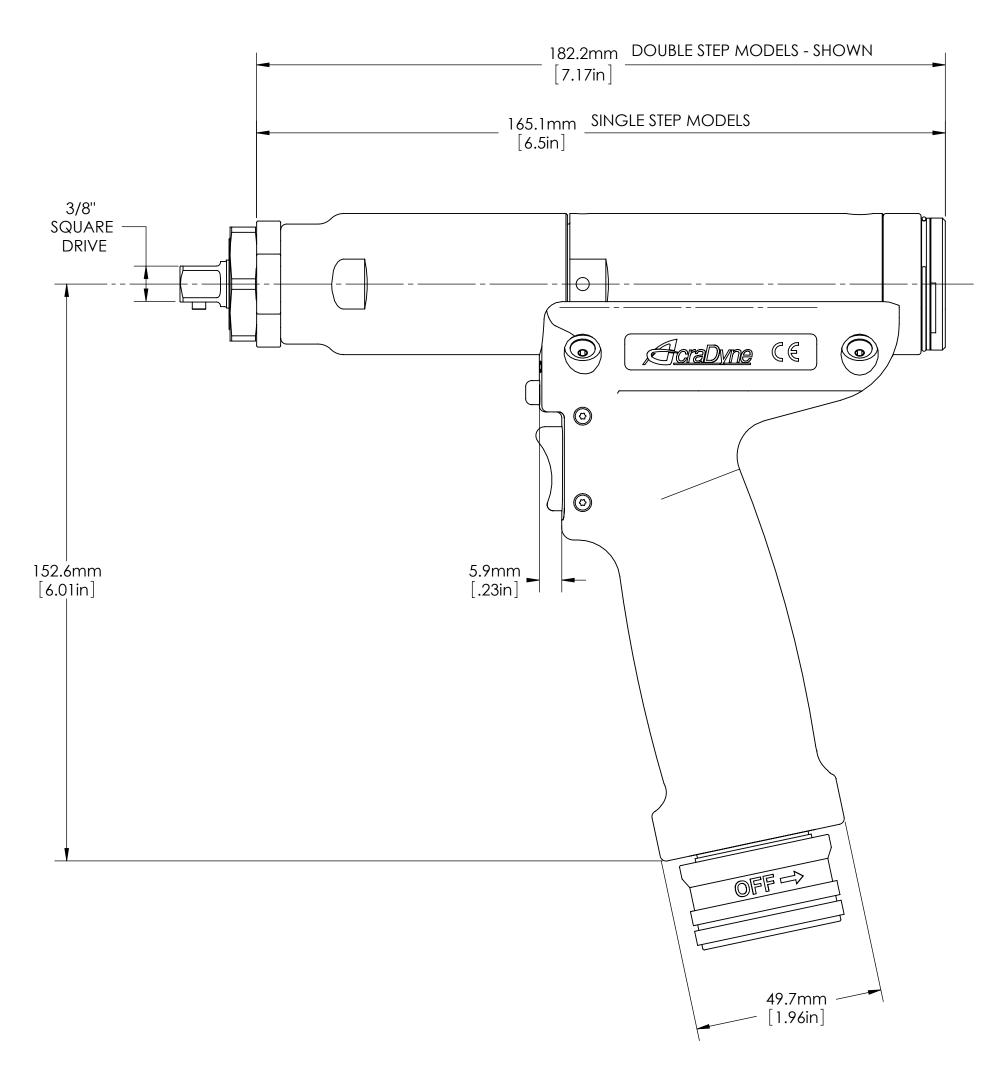
AEP4A120__B PISTOL NUTRUNNER GEN IV, 1000 SERIES

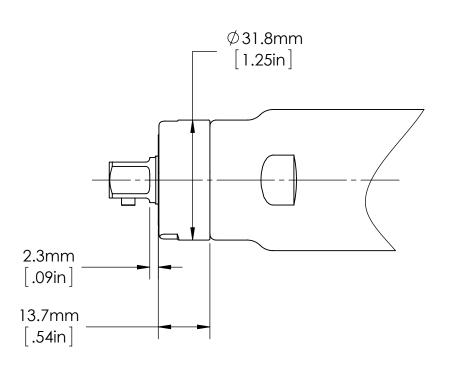
PART / DRAWING NUMBER REVISION DO NOT SCALE DRAWING SHEET 1 OF 2



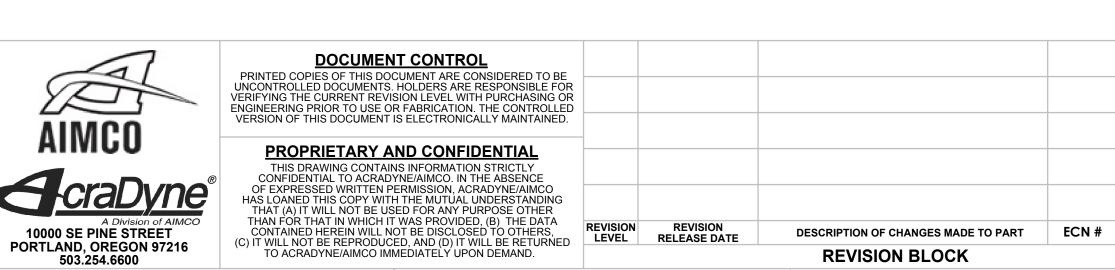
		MODEL NO.
	SINGLE STEP	AEP4A12003B
	MODELS	AEP4A12006B
		AEP4A12011B
	DOUBLE STEP	AEP4A12014B
	MODELS	AEP4A12018B
		AEP4A12022B







SINGLE STEP MODELS - W/SPLINE COVER



UNLESS OTHERWISE SPECIFIED,
DIMENSIONS ARE IN INCHES
DIMENSIONS AND TOLERANCING PER ANSI Y14.5
SURFACE ROUGHNESS PER ANSI Y14.36

REMOVE BURRS AND SHARP EDGES: R.015 MAX MACHINE SURFACE FINISH: 125 RMS OR BETTER

DRAWINGS AND TECHNICAL DOCUMENTS CONTROLLED BY:

ACRADYNE MECHANICAL ENGINEERING

AEP4A120__B
OUTLINE DRAWING
GEN IV, 1000 SERIES

PART / DRAWING NUMBER AEP4A120_B

COALE 1:1 DO NOT SCALE DRAWING SHEET 2 OF 2